G-WASH 173

The G-WASH 173 In-LINE equipment cleans screens fully automatically, using ALL-IN-ONE chemicals





Grünig-Interscreen AG Ringgenmatt 14 CH-3150 Schwarzenburg Switzerland Phone +41 31 734 2600 Fax +41 31 734 2601 www.grunig.ch mail@grunig.ch

G-WASH 173

Screen cleaning with ALL-IN-ONE chemicals



Control terminal

Option M

Nozzle

Summary of the most important advantages:

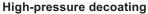
- Completely closed washing chambers
- No emission of solvents and chemical vapors during the washing process
- Loss of solvents and chemical products is reduced to an absolute minimum
- The modular construction ensures highest flexibility
- Can be retrofitted with feeder technology

Loading module

- Directly after the printing process, the screens of various sizes can be loaded onto the loading track. The loading length is adjustable so that several frames can be accommodated at the same time.
- The belt conveyor starts automatically as soon as the desired programme has been started.



- Within the washing chamber, the screens are washed and previously decoated in one single process.
- The screens are washed by means of spraying nozzles of stainless steel arranged on both sides.
- The ALL-IN-ONE cleaning chemicals which has to guarantee a flash point of >55°C/131°F, is continuously recycles. It is essential to make sure that the cleaning chemical, a product combined from several components, is exactly adapted to the individual requirements of the user. The washand soaking time can be programmed.



- In the high-pressure decoating process the screens are washed and decoated in on single work process. The screens are decoated by means of high-pressure spraying nozzles of stainless steel.
- The high-pressure water is completely re-used in a closed circuit system (100% recycling). It is topped up with fresh water from the last final rinsing process.



At the end of the high-pressure decoating process, the screens are rinsed with 100 % fresh water. The screens are washed by means of low-pressure spraying nozzles of stainless steel arranged on both sides.

Unloading module


After the cleaning process is completed, the screens are automatically forwarded onto the unloading track from where they can be removed.

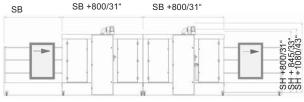
Option M (mixing system)

■ For the G-WASH 173 installation with ALL-IN-ONE chemicals, it is recommended to use an automatic mixing system. This automatic mixing system ensures that the chemical cleaning product is automatically completed according to the requirements; optimal cleaning results are thus always guaranteed. Up to three different chemical products can be used in concentrated form. By means of metering pumps, these chemicals are mixed with water and supplied in batches to the tank in the washing chamber. It goes without saying that the mixing ratios can be adapted to the respective requirements and ink systems.

Option G-WASH 190 (Feeder)

■ Upon request, the G-WASH 170 installation range can be equipped with feeders allowing an automatic loading and unloading process. These feeders accommodate 10 screens and can also be used as screen carriages with the G-DRY 590 vertical drying cabinet or the G-COAT 421 automatic coating machine.







(CE-conformity).